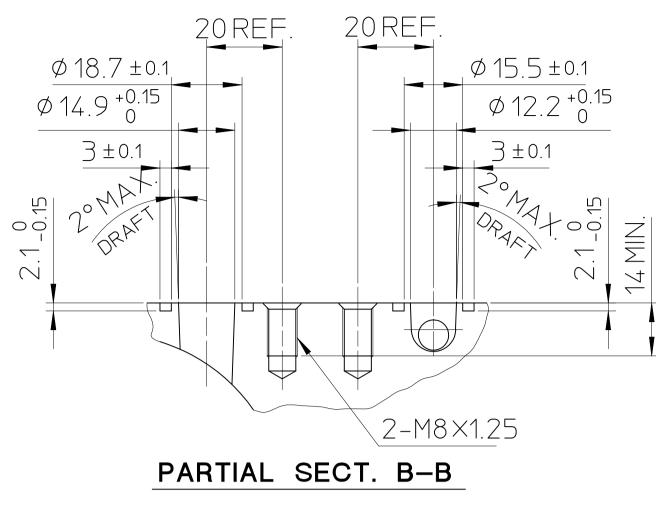

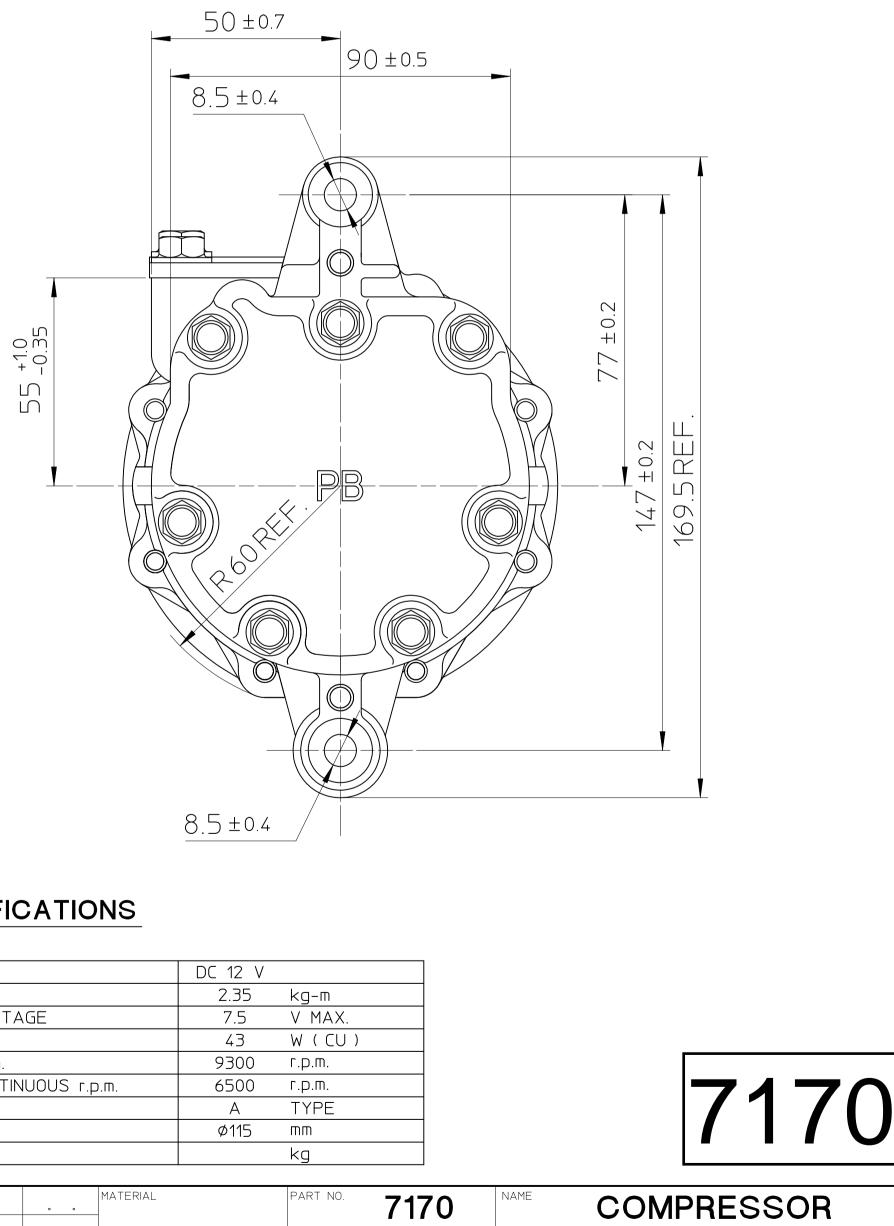


UNCONTROLLED COPY







CLUTCH SPECIFICATIONS

BREAKAWAY TORQUE2.35MINIMUM ENGAGEMENT VOLTAGE7.5POWER CONSUMPTION43MAXIMUM ALLOWABLE r.p.m.9300MAXIMUM ALLOWABLE CONTINUOUS r.p.m.6500BELT TYPEA		
MINIMUM ENGAGEMENT VOLTAGE7.5POWER CONSUMPTION43MAXIMUM ALLOWABLE r.p.m.9300MAXIMUM ALLOWABLE CONTINUOUS r.p.m.6500BELT TYPEAPULLEY DIAMETER\$115	RATED VOLTAGE	DC 12 \
POWER CONSUMPTION43MAXIMUM ALLOWABLE r.p.m.9300MAXIMUM ALLOWABLE CONTINUOUS r.p.m.6500BELT TYPEAPULLEY DIAMETERØ115	BREAKAWAY TORQUE	2.35
MAXIMUM ALLOWABLE r.p.m.9300MAXIMUM ALLOWABLE CONTINUOUS r.p.m.6500BELT TYPEAPULLEY DIAMETER\$\$115	MINIMUM ENGAGEMENT VOLTAGE	7.5
MAXIMUM ALLOWABLE CONTINUOUS r.p.m.6500BELT TYPEAPULLEY DIAMETERØ115	POWER CONSUMPTION	43
BELT TYPEAPULLEY DIAMETERØ115	MAXIMUM ALLOWABLE r.p.m.	9300
PULLEY DIAMETER Ø115	MAXIMUM ALLOWABLE CONTINUOUS r.p.m.	6500
	BELT TYPE	A
WEIGHT	PULLEY DIAMETER	Ø115
	WEIGHT	

	o o	MATERIAL PART NO.	7170	COMPRESSOR
	• •	THIRD ANGLE SCALE PROJECTION DESIGNED BY DATE	1 : 1	
	• • •	У.Аоуата СНЕСКЕД ВУ ДАТЕ	15. Oct 1996	
NO. REVISION RECORD	BY DATE	APPROVED BY H.Akabane	15. Oct .1996	
				SANDEN SANDEN CORPORATION SANDEN INTERNATIONAL CORPORATION